

18 August 2015

Business Turnover Index (BTI). Base 2010 June 2015. Provisional data

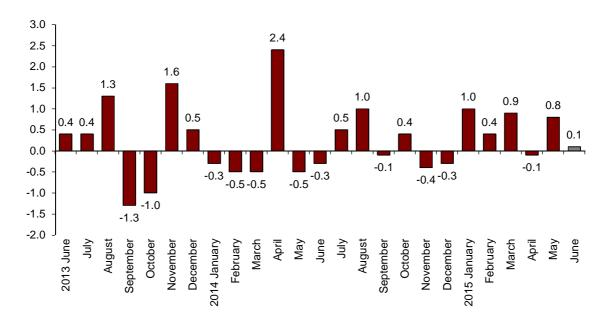
In June, Business Turnover¹ registers a 0.1% monthly variation, after adjusting for seasonal and calendar effects

The annual rate of the Business Turnover Index stands at 4.4% in the series adjusted for seasonal and calendar effects and at 6.7% in the original series

Monthly evolution of BTI

The monthly variation of the General Business Turnover Index (BTI) between the months of June 2015 and May 2015, after adjusting for seasonal and calendar effects, was 0.1%. This rate was seven tenths lower than that of the previous month.

Business Turnover General Index Adjusted for seasonal and calendar effects. Monthly rate

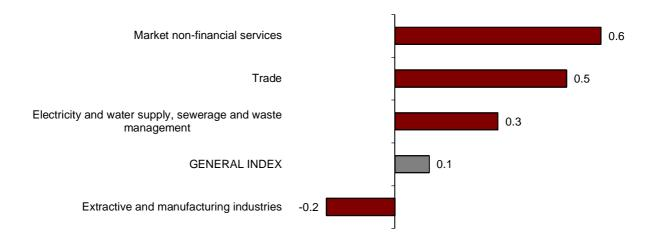


¹ As explained in the methodology for this value unit index, information is presented in current terms (nominal terms), that is, without adjusting the effects in the price variation of it.

Among the four sectors analysed, only one registered negative monthly rates.

Market non-financial services registered the greatest increase (0.6%). In turn, Extractive and manufacturing industries registered the only decrease (-0.2%).

Business turnover indices: General and by sectors Adjusted for seasonal and calendar effects. Monthly rate

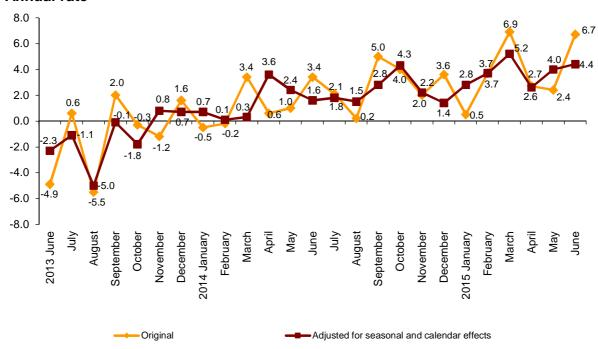


Annual Evolution of BTI

The General Business Turnover Index, adjusted for seasonal and calendar effects, registered a 4.4% variation in June, as compared to the same month of the previous year. This rate was four points higher than that registered in May.

The BTI original series registered a 6.7% annual variation. This rate was 4.3 tenths higher than that registered in May.

Business Turnover General Index Annual rate



The indices adjusted for seasonal and calendar effects registered positive annual variation rates in three out of four sectors analysed.

Annual rates of the Business Turnover Indices:

General and by sectors

	Original index	Adjusted for seasonal and calendar effects	
	Annual rate (%)	Annual rate (%)	
GENERAL INDEX	6.7	4.4	
Extractive and manufacturing industries	6.1	2.7	
Electricity and water supply, sewerage and waste management	0.1	-1.6	
Trade	8.1	6.1	
Market non-financial services	6.5	5.6	

Methodological note

Business Turnover Index (BTI) offers a combined and weighted measurement of the Turnover of the following economic sectors: *Extractive and manufacturing industries, Electricity and water supply, sewerage and waste management, Trade* and *Market non-financial services*.

BTI is a value index that measures turnover evolution of the sectors it is formed by, therefore the information presented is always in current terms of each period. Activities included in BTI represent 50.0% of GDP at market prices. This percentage increases to 66.5% if Public Administrations and Net Taxes on products are excluded.

In order to comply with the European Statistics Code of Practice, this operation has been designed in such a way that the compilation of data has not involved an increased burden for the respondent. Reusing the information resulting from another three statistical operations carried out by INE, on the one hand the following is obtained: Industrial Turnover Indices, Services Sector Activity Indicators and Retail Trade Indices and on the other hand, using the existing information in administrative registers the following is obtained: Sales recorded by Large Companies in their auto-assessment of VAT in the sector not covered by the aforementioned surveys.

This new indicator complements the information offered by INE each month, about the evolution of the different sectors separately. This offers the final user a short-term indicator that will allow him, first, monthly monitoring the business activity of a very important part of the economy, and, second, carrying out comparative analyses between the different sectors, as well as analysing the interrelation that may occur among them.

Business Turnover Index is calculated by using a fixed-base Laspeyres index, in which the base year has been established so as to find the consistency with the rest of short-term indicators, in the year 2010.

Elementary indices are indices published by INE in the aforementioned short-term statistics or calculated from the information provided by the Spanish Tax Administration Agency for the sector regarding *Electricity and water supply, sewerage and waste management.*

The weightings of each elementary aggregate represent the relationship between the invoicing value or turnover of the activities by which it is composed and the total invoicing of the activities that make up the population scope of this index. These weightings have been obtained from the data resulting from the following structural surveys: Annual Industrial Companies Survey, Annual Trade Survey and Annual Services Survey, regarding year 2010.

BTI Weightings, base 2010.

Market non-financial services	41.79 25.16
	41.79
Trade	
management	4.07
Electricity and water supply, sewerage and waste	4.67
Extractive and manufacturing industries	28.38



Business Turnover Indices. Base 2010 June 2015

Provisional data

1. Business Turnover Indices: General and by sectors Adjusted for seasonal and calendar effects

	Index	Rate (%)		
		Monthly	Annual	Year-to-date average
GENERAL INDEX	100.2	0.1	4.4	3.8
Extractive and manufacturing industries	103.2	-0.2	2.7	1.4
Electricity and water supply, sewerage and waste management	118.5	0.3	-1.6	8.2
Trade	97.6	0.5	6.1	4.8
Market non-financial services	98.5	0.6	5.6	3.9

2. Business Turnover Indices: General and by sectors Adjusted for calendar effects

	Index	Rate (%)		
		Annual	Year-to-date	
			average	
GENERAL INDEX	104.7	4.6	3.8	
Extractive and manufacturing industries	110.3	3.0	1.6	
Electricity and water supply, sewerage and waste management	112.2	-1.8	8.2	
Trade	100.5	6.3	4.9	
Market non-financial services	104.6	5.7	4.0	

3. Business Turnover Indices: General and by sectors Original series

_	Index	Rate (%)		Effect	
		Annual	Year-to-date average	Annual	
GENERAL INDEX	105.5	6.7	3.8		
Extractive and manufacturing industries	111.5	6.1	1.6	1.837	
Electricity and water supply, sewerage and waste management	112.8	0.1	8.2	0.005	
Trade	101.0	8.1	4.9	3.211	
Market non-financial services	104.9	6.5	4.0	1.653	

For further information see INEbase - www.ine.es/en/
Press Office: Telephone numbers: 91 583 93 63 / 94 08 - Fax: 91 583 90 87 - gprensa@ine.es
Information Area: Telephone number: 91 583 91 00 - Fax: 91 583 91 58 - www.ine.es/infoine