

23 May 2016

Hotel Tourism Short-Term Trends (HOS/HPI/IPHS)

April 2016. Provisional data

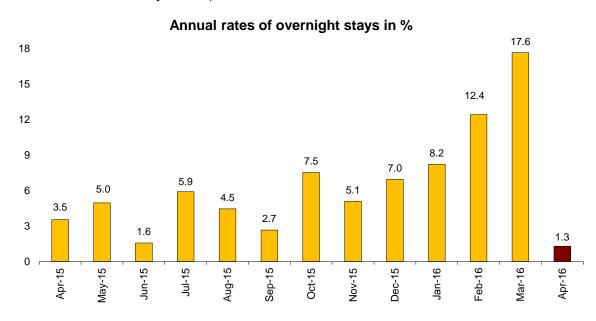
Overnight stays in hotel establishments¹ register an increase of 1.3% in April, as compared to the same month of 2015

Hotels invoice an average of 73.5 euros per occupied room, which means an annual increase of 3.3%

In April, a total of 23.3 million overnight stays were registered in hotel establishments, 1.3% more than in the same month of 2015. Overnight stays for residents in Spain decreased by 13.3% and those of non-residents increased so by 11.5%. The average stay increased 1.2%, as compared to April 2015, standing at 3.1 nights per guest.

During the first four months of 2016, overnight stays increased 9.3%, as compared to the same period of the previous year.

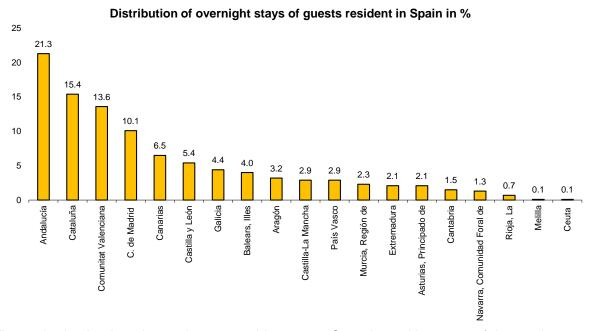
Since Easter holidays took place in March this year, and in 2015 between March and April, it is advisable to analyse the **aggregated period March-April**. An increase of 8.6% is observed within this period regarding overnight stays, as compared with the same two-month period of 2015 (overnight stays for residents increased by 2.7% during this period, and those of non-residents did so by 12.8%).



¹ Since 2016 Easter was celebrated in March, while in 2015 it took place between March and April, it is advisable to analyse both months together them.

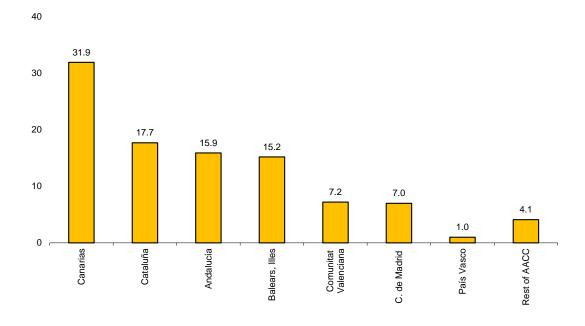
Main destinations

In April, Andalucía, Cataluña, Comunitat Valenciana and Comunidad de Madrid were the main destinations of guests resident in Spain, with annual variation rates for overnight stays of –7.8%, –8.3%, –19.2% and –12.7%, respectively.



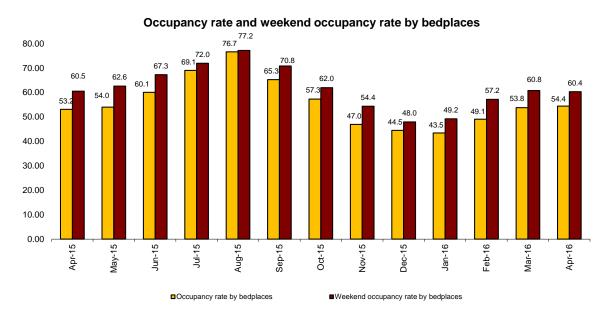
The main destination chosen by non-residents was Canarias, with 31.9% of the total amount of overnight stays. In this Autonomous Community, overnight stays by non-residents increased 14.8% as compared to April 2015. The following destinations of non-residents were Cataluña (17.7% of the total and an increase of 0.9% in overnight stays) and Andalucía (15.9% of the total and an increase of 17.5% in overnight stays).

Distribution of overnight stays of guests resident abroad in %



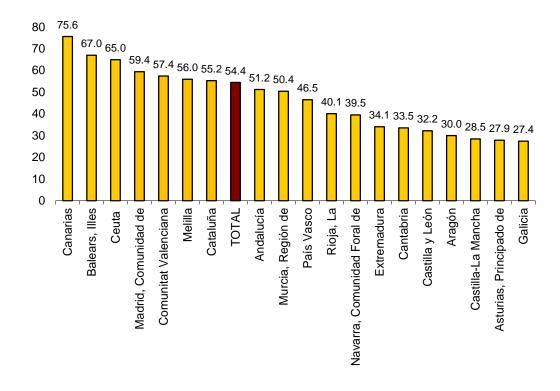
Hotel Occupancy

In April, 54.4% of the available bedplaces were occupied, indicating an annual increase of 2.4%. The weekend occupancy rate by bedplaces decreased by 0.3%, standing at 60.4%.



Canarias registered the greatest occupancy rate by bedplaces in April (75.6%), followed by Illes Balears (67.0%) and Comunidad de Madrid (59.4%).

Occupancy rate by bedplaces by Automous Community



By tourist areas, the South of Tenerife registered both the highest occupancy rate by bedplaces (79.5%), and the highest weekend occupancy rate (80.6%). The island of Mallorca recorded the highest number of overnight stays, with more than 2.4 million.

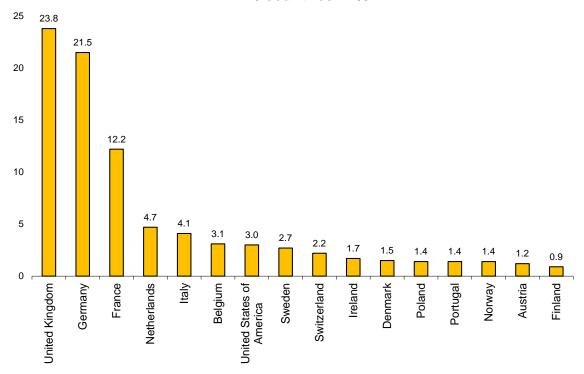
The tourist sites with the highest number of overnight stays were Barcelona, Madrid and Benidorm. Adeje reached the highest occupancy rate by bedplaces (82.8%) and Benidorm the greatest weekend occupancy rate (83.6%).

Overnight stays according to the country of origin of the guests

Guests from the United Kingdom and Germany concentrated 23.8% and 21.5%, respectively, of the total of overnight stays in hotel establishments by non-residents in April. The British market increased by 18.1%, and the German one did so by 4.8%.

Overnight stays of guests from France, the Netherlands and Italy (the following countries of origin) registered annual rates of 20.3%, 43.4% and 9.1%, respectively.

Distribution of overnight stays of residents abroad from the main 16 countries in %



Hotel Prices

The annual rate of the Hotel Prices Index (HPI) stood at 2.9% in April, that is, 1.7 points less than that of the previous month and the same than that registered in the previous year.

6.9 7 6.2 5.8 6 5.0 4.9 5 4.6 4.6 4.3 4.2 4 3.0 2.9 2.9 3 2 1 0 Apr-15 -ep-16 Mar-16 May-15 Oct-15 Dic-15

Hotel Prices Index. Annual variation rate

Canarias, Cataluña, Andalucía and Illes Balears were the Autonomous Communities that carried the greatest weight of the total load of the HPI in the month of April (they represented 68.7% of the total). Hotel prices increased by 6.4% in the annual rate in Cataluña, 3.7% in Canarias and 1.9% in Andalucía. However, they decreased 1.1% in Illes Balears.

By hotel category, increase in hotel prices were registered in all of them. In four-golden-star establishments (3.9%), in five-golden-star establishments (2.9%), in one-silver-star establishments (2.5%), two-golden-star establishments (2.4%), in three-silver-star and in two-silver-star establishments (2.2% in both cases), in one-golden-star establishments (1.0%) and in three-golden-star establishments (0.8%).

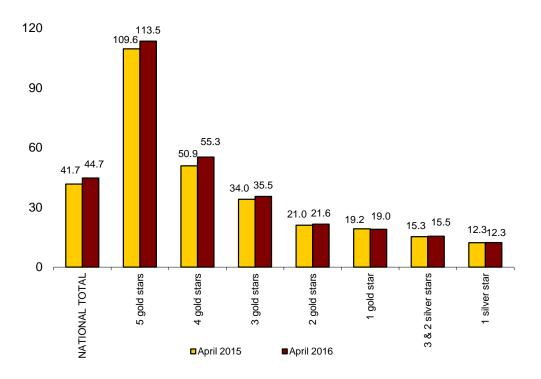
Indicators on the Profitability of the Hotel Sector

The daily average invoicing per occupied room (ADR) in April was 73.5 euros, which represented an increase of 3.3% as compared to the same month of 2015.

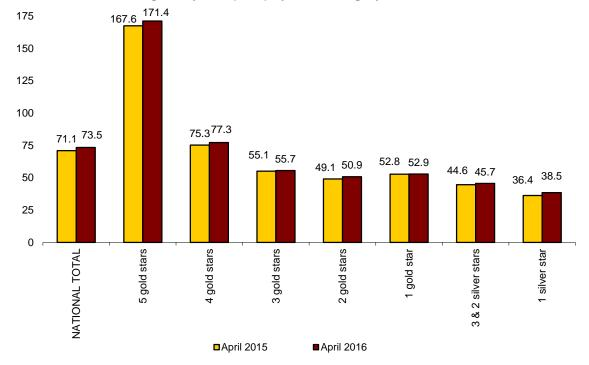
In turn, the daily average revenue per available room (RevPAR), which is conditioned by the occupancy registered in hotel establishments, reached 44.7 euros, with an increase of 7.3%.

By category, the average invoicing was 171.4 euros for five-star hotels, 77.3 euros for four-star hotels and 55.7 euros for three-star hotels. Income per available room for the same categories were 113.5, 55.3 and 35.5 euros, respectively.

Revenue per available room (RevPAR) by hotel category in euros



Average daily rate (ADR) by hotel category in euros



Más información en INEbase – www.ine.es Todas las notas de prensa en: www.ine.es/prensa/prensa.htm

Gabinete de prensa: Teléfonos: 91 583 93 63 / 94 08 - Fax: 91 583 90 87 - gprensa@ine.es Área de información: Teléfono: 91 583 91 00 - Fax: 91 583 91 58 - www.ine.es/infoine

Tourist Accomodation Occupancy Survey (Hotels and similar establishments) April 2016

Provisional data

1. Guests, overnight stays and average stay by category of establishment

Category	Number of gue	umber of guests			Number of overnight stays			
	Total	Residents	Residents	Total	Residents	Residents	stay	
		in Spain	abroad		in Spain	abroad		
TOTAL	7,675,800	3,724,765	3,951,035	23,387,155	8,230,372	15,156,783	3.05	
HOTELS: Golden stars								
Five	433,416	121,325	312,090	1,477,929	227,371	1,250,557	3.41	
Four	3,844,587	1,722,018	2,122,569	12,579,571	3,810,712	8,768,859	3.27	
Three	1,985,219	1,041,502	943,717	6,387,818	2,580,544	3,807,275	3.22	
Two	503,543	318,164	185,379	1,096,356	618,277	478,079	2.18	
One	220,961	132,484	88,477	431,111	231,789	199,322	1.95	
INNS: Silver stars								
Two and three	386,780	241,015	145,765	746,548	434,502	312,046	1.93	
One	301,295	148,258	153,037	667,822	327,177	340,645	2.22	
Annual rate	0.10	-7.60	8.62	1.30	-13.25	11.45	1.20	
Cumulative annual rate	9.05	6.55	12.18	9.32	5.53	11.87	0.24	

2. Open establishments, capacity, occupancy and employed personnel by category of establishment

Category	Estimated	Estimated	Estimated	Occupancy rate			Employed
	open	bedrooms	bed-places	Of	Of	Of	personnel
	establishment	S		bed-places	bed-places	bedrooms	
					at weekend		
TOTAL	14,775	684,230	1,412,073	54.43	60.35	61.63	184,475
HOTELS: Golden stars							
Five	271	40,776	83,792	57.84	63.75	66.30	26,878
Four	2,189	307,101	655,325	63.04	67.84	72.64	93,347
Three	2,448	171,422	361,807	57.92	64.53	64.82	40,326
Two	1,891	51,959	99,674	36.45	45.01	42.07	8,254
One	1,174	24,184	46,485	30.71	38.85	36.48	3,941
INNS: Silver stars							
Two and three	2,966	45,109	84,924	29.08	36.98	33.75	6,014
One	3,835	43,680	80,066	27.70	32.99	33.35	5,716
Annual rate	-0.67	-1.00	-0.89	2.41	-0.31	5.07	3.09

3. Guests, overnight stays, occupancy, average stay and employed personnel

Results by area and tourist site

	Guests		Overnight s	tays	Occupa	ancy rate		Average	Employed
	Residents in Spain	Residents abroad	Residents in Spain	Residents abroad	Of bed-pla	Of bed-places at weekend		stay ns	personnel
						at weekene			
Tourist area with a	greater occ	upancy	rate pe	r month					
Sur de Tenerife	24,285	193,483	95,959	1,461,684	79.53	80.56	84.83	7.15	12,752
Isla de Lanzarote	14,222	100,083	62,917	786,179	78.81	74.82	85.74	7.43	5,877
Isla de Tenerife	58,114	229,444	236,794	1,708,291	76.55	77.27	81.95	6.76	15,944
Sur de Gran Canaria	24,244	144,751	108,914	1,138,982	75.88	74.99	82.63	7.38	10,019
Isla de Fuerteventura	11,229	127,980	43,308	1,055,302	75.62	75.71	82.47	7.89	7,846
Isla de Gran Canaria	46,154	158,518	160,419	1,191,495	73.43	73.27	80.62	6.61	11,050
Barcelona	155,331	537,764	300,771	1,483,872	72.45	76.49	84.33	2.57	13,496
Palma - Calvià	41,942	207,856	184,962	1,044,501	69.66	73.49	78.45	4.92	8,719
Tourist area with a	greater nun	nber of	overnia	ht stavs	per	month ³	*		
Isla de Mallorca	69,013	380,309	248,896	2,219,979	67.95	71.10	75.61	5.49	17,642
Costa del Sol	142,674	285,922	394,512	1,180,187	61.78	69.40	71.82	3.67	11,221
Costa Blanca	154,828	158,961	616,377	764,119	69.46	75.36	73.17	4.40	8,242
Costa Brava	91,813	153,092	292,660	517,640	49.74	52.74	52.15	3.31	5,579
Costa Barcelona	120,232	143,008	274,868	399,905	57.86	57.08	67.78	2.56	4,315
Costa Daurada	94,045	82,365	270,804	242,031	44.26	48.65	53.83	2.91	3,067
Costa de la Luz de Cádiz	90,817	65,475	174,969	256,655	39.52	49.16	48.73	2.76	4,234
Costa de Almería	68,378	17,799	269,078	65,080	42.43	46.48	57.78	3.88	2,214
Touriet eith with a c	reater occi	INANAN							
Tourist site with a g	ji calci oool	pancy	rate per	montn					
Adeje	7,924	103,013	33,971	792,782	82.82	82.95	88.83	7.45	6,771
		<u> </u>			82.82 81.00	82.95 80.09	88.83 88.65	7.45 7.93	6,771 2,767
Adeje	7,924	103,013	33,971	792,782					
Adeje Yaiza	7,924 5,479	103,013 42,992	33,971 30,467	792,782 354,106	81.00	80.09	88.65	7.93	2,767 1,627
Adeje Yaiza Tías	7,924 5,479 2,928	103,013 42,992 31,101	33,971 30,467 14,468	792,782 354,106 239,405	81.00 79.72	80.09 71.29	88.65 83.89	7.93 7.46	2,767
Adeje Yaiza Tías Benidorm	7,924 5,479 2,928 73,797	103,013 42,992 31,101 92,727	33,971 30,467 14,468 406,216	792,782 354,106 239,405 534,449	81.00 79.72 79.56	80.09 71.29 83.64	88.65 83.89 81.41	7.93 7.46 5.65	2,767 1,627 4,767 4,988
Adeje Yaiza Tías Benidorm Pájara	7,924 5,479 2,928 73,797 4,824	103,013 42,992 31,101 92,727 83,831	33,971 30,467 14,468 406,216 21,064	792,782 354,106 239,405 534,449 682,545	81.00 79.72 79.56 78.05	80.09 71.29 83.64 79.30	88.65 83.89 81.41 82.39	7.93 7.46 5.65 7.94	2,767 1,627 4,767 4,988 7,936
Adeje Yaiza Tías Benidorm Pájara San Bartolomé de Tirajana	7,924 5,479 2,928 73,797 4,824 19,294	103,013 42,992 31,101 92,727 83,831 105,236	33,971 30,467 14,468 406,216 21,064 89,147	792,782 354,106 239,405 534,449 682,545 832,827	81.00 79.72 79.56 78.05 77.36	80.09 71.29 83.64 79.30 76.69	88.65 83.89 81.41 82.39 82.40	7.93 7.46 5.65 7.94 7.40	2,767 1,627 4,767 4,988 7,936 3,252
Adeje Yaiza Tías Benidorm Pájara San Bartolomé de Tirajana Arona	7,924 5,479 2,928 73,797 4,824 19,294 7,376	103,013 42,992 31,101 92,727 83,831 105,236 56,920	33,971 30,467 14,468 406,216 21,064 89,147 24,454	792,782 354,106 239,405 534,449 682,545 832,827 432,423	81.00 79.72 79.56 78.05 77.36 76.73	80.09 71.29 83.64 79.30 76.69 78.58	88.65 83.89 81.41 82.39 82.40 81.72	7.93 7.46 5.65 7.94 7.40 7.11	2,767 1,627 4,767 4,988 7,936 3,252 1,360
Adeje Yaiza Tías Benidorm Pájara San Bartolomé de Tirajana Arona Teguise	7,924 5,479 2,928 73,797 4,824 19,294 7,376 3,125	103,013 42,992 31,101 92,727 83,831 105,236 56,920 24,423	33,971 30,467 14,468 406,216 21,064 89,147 24,454 12,356	792,782 354,106 239,405 534,449 682,545 832,827 432,423 184,237	81.00 79.72 79.56 78.05 77.36 76.73 76.52	80.09 71.29 83.64 79.30 76.69 78.58 72.13	88.65 83.89 81.41 82.39 82.40 81.72 86.29	7.93 7.46 5.65 7.94 7.40 7.11 7.14	2,767 1,627 4,767 4,988 7,936 3,252 1,360 2,329
Adeje Yaiza Yaiza Tías Benidorm Pájara San Bartolomé de Tirajana Arona Teguise Puerto de La Cruz	7,924 5,479 2,928 73,797 4,824 19,294 7,376 3,125 20,091 2,877	103,013 42,992 31,101 92,727 83,831 105,236 56,920 24,423 24,865 22,640	33,971 30,467 14,468 406,216 21,064 89,147 24,454 12,356 108,288 8,658	792,782 354,106 239,405 534,449 682,545 832,827 432,423 184,237 206,703 179,885	81.00 79.72 79.56 78.05 77.36 76.73 76.52 75.64 75.09	80.09 71.29 83.64 79.30 76.69 78.58 72.13 71.86 74.47	88.65 83.89 81.41 82.39 82.40 81.72 86.29 79.09	7.93 7.46 5.65 7.94 7.40 7.11 7.14 7.01	2,767 1,627 4,767 4,988 7,936 3,252 1,360 2,329
Adeje Yaiza Yaiza Tías Benidorm Pájara San Bartolomé de Tirajana Arona Teguise Puerto de La Cruz Antigua	7,924 5,479 2,928 73,797 4,824 19,294 7,376 3,125 20,091 2,877	103,013 42,992 31,101 92,727 83,831 105,236 56,920 24,423 24,865 22,640	33,971 30,467 14,468 406,216 21,064 89,147 24,454 12,356 108,288 8,658	792,782 354,106 239,405 534,449 682,545 832,827 432,423 184,237 206,703 179,885	81.00 79.72 79.56 78.05 77.36 76.73 76.52 75.64 75.09	80.09 71.29 83.64 79.30 76.69 78.58 72.13 71.86 74.47	88.65 83.89 81.41 82.39 82.40 81.72 86.29 79.09	7.93 7.46 5.65 7.94 7.40 7.11 7.14 7.01	2,767 1,627 4,767 4,988 7,936 3,252 1,360 2,329 1,133
Adeje Yaiza Tías Benidorm Pájara San Bartolomé de Tirajana Arona Teguise Puerto de La Cruz Antigua	7,924 5,479 2,928 73,797 4,824 19,294 7,376 3,125 20,091 2,877	103,013 42,992 31,101 92,727 83,831 105,236 56,920 24,423 24,865 22,640	33,971 30,467 14,468 406,216 21,064 89,147 24,454 12,356 108,288 8,658	792,782 354,106 239,405 534,449 682,545 832,827 432,423 184,237 206,703 179,885	81.00 79.72 79.56 78.05 77.36 76.73 76.52 75.64 75.09	80.09 71.29 83.64 79.30 76.69 78.58 72.13 71.86 74.47	88.65 83.89 81.41 82.39 82.40 81.72 86.29 79.09 86.18	7.93 7.46 5.65 7.94 7.40 7.11 7.14 7.01 7.39	2,767 1,627 4,767 4,988 7,936 3,252 1,360 2,329 1,133
Adeje Yaiza Yaiza Tías Benidorm Pájara San Bartolomé de Tirajana Arona Teguise Puerto de La Cruz Antigua Tourist site with a general service de la Cruz	7,924 5,479 2,928 73,797 4,824 19,294 7,376 3,125 20,091 2,877 greater num 140,662	103,013 42,992 31,101 92,727 83,831 105,236 56,920 24,423 24,865 22,640	33,971 30,467 14,468 406,216 21,064 89,147 24,454 12,356 108,288 8,658 272,710	792,782 354,106 239,405 534,449 682,545 832,827 432,423 184,237 206,703 179,885 1,426,817	81.00 79.72 79.56 78.05 77.36 76.73 76.52 75.64 75.09 per n	80.09 71.29 83.64 79.30 76.69 78.58 72.13 71.86 74.47	88.65 83.89 81.41 82.39 82.40 81.72 86.29 79.09 86.18	7.93 7.46 5.65 7.94 7.40 7.11 7.14 7.01 7.39	2,767 1,627 4,767 4,988 7,936 3,252 1,360 2,329 1,133
Adeje Yaiza Tías Benidorm Pájara San Bartolomé de Tirajana Arona Teguise Puerto de La Cruz Antigua Tourist site with a garcelona Madrid	7,924 5,479 2,928 73,797 4,824 19,294 7,376 3,125 20,091 2,877 greater num 140,662 356,208	103,013 42,992 31,101 92,727 83,831 105,236 56,920 24,423 24,865 22,640 2516,481 420,183	33,971 30,467 14,468 406,216 21,064 89,147 24,454 12,356 108,288 8,658	792,782 354,106 239,405 534,449 682,545 832,827 432,423 184,237 206,703 179,885 nt stays 1,426,817 959,576	81.00 79.72 79.56 78.05 77.36 76.73 76.52 75.64 75.09 per n	80.09 71.29 83.64 79.30 76.69 78.58 72.13 71.86 74.47 nonth * 77.14 68.48	88.65 83.89 81.41 82.39 82.40 81.72 86.29 79.09 86.18	7.93 7.46 5.65 7.94 7.40 7.11 7.14 7.01 7.39	2,767 1,627 4,767 4,988 7,936 3,252 1,360 2,329 1,133 11,204 4,764
Adeje Yaiza Tías Benidorm Pájara San Bartolomé de Tirajana Arona Teguise Puerto de La Cruz Antigua Tourist site with a general desiration desi	7,924 5,479 2,928 73,797 4,824 19,294 7,376 3,125 20,091 2,877 greater num 140,662 356,208 31,301	103,013 42,992 31,101 92,727 83,831 105,236 56,920 24,423 24,865 22,640 ber of c 516,481 420,183 129,771	33,971 30,467 14,468 406,216 21,064 89,147 24,454 12,356 108,288 8,658 272,710 595,417 122,284	792,782 354,106 239,405 534,449 682,545 832,827 432,423 184,237 206,703 179,885 1,426,817 959,576 575,881	81.00 79.72 79.56 78.05 77.36 76.73 76.52 75.64 75.09 per n 73.05 63.35 74.02	80.09 71.29 83.64 79.30 76.69 78.58 72.13 71.86 74.47 77.14 68.48 78.09	88.65 83.89 81.41 82.39 82.40 81.72 86.29 79.09 86.18 84.52 77.13 80.98	7.93 7.46 5.65 7.94 7.40 7.11 7.14 7.01 7.39 2.59 2.00 4.33	2,767 1,627 4,767 4,988 7,936 3,252 1,360 2,329 1,133 12,853 11,204 4,764 3,429
Adeje Yaiza Tías Benidorm Pájara San Bartolomé de Tirajana Arona Teguise Puerto de La Cruz Antigua Tourist site with a general service of the service of th	7,924 5,479 2,928 73,797 4,824 19,294 7,376 3,125 20,091 2,877 greater num 140,662 356,208 31,301 110,542	103,013 42,992 31,101 92,727 83,831 105,236 56,920 24,423 24,865 22,640 24,865 22,640 516,481 420,183 129,771 128,712	33,971 30,467 14,468 406,216 21,064 89,147 24,454 12,356 108,288 8,658	792,782 354,106 239,405 534,449 682,545 832,827 432,423 184,237 206,703 179,885 1,426,817 959,576 575,881 285,555	81.00 79.72 79.56 78.05 77.36 76.73 76.52 75.64 75.09 per n 73.05 63.35 74.02 73.05	80.09 71.29 83.64 79.30 76.69 78.58 72.13 71.86 74.47 nonth * 77.14 68.48 78.09 81.42	88.65 83.89 81.41 82.39 82.40 81.72 86.29 79.09 86.18 84.52 77.13 80.98 83.63	7.93 7.46 5.65 7.94 7.40 7.11 7.14 7.01 7.39 2.59 2.00 4.33 2.03	2,767 1,627 4,767 4,988 7,936 3,252 1,360 2,329 1,133 12,853 11,204 4,764 3,429 3,571
Adeje Yaiza Tías Benidorm Pájara San Bartolomé de Tirajana Arona Teguise Puerto de La Cruz Antigua Tourist site with a general de la Cruz Barcelona Madrid Palma Sevilla Calvià	7,924 5,479 2,928 73,797 4,824 19,294 7,376 3,125 20,091 2,877 greater num 140,662 356,208 31,301 110,542 8,908	103,013 42,992 31,101 92,727 83,831 105,236 56,920 24,423 24,865 22,640 ber of c 516,481 420,183 129,771 128,712 71,594	33,971 30,467 14,468 406,216 21,064 89,147 24,454 12,356 108,288 8,658 272,710 595,417 122,284 199,733 63,781	792,782 354,106 239,405 534,449 682,545 832,827 432,423 184,237 206,703 179,885 1,426,817 959,576 575,881 285,555 413,804	81.00 79.72 79.56 78.05 77.36 76.52 75.64 75.09 per n 73.05 63.35 74.02 73.05 62.53	80.09 71.29 83.64 79.30 76.69 78.58 72.13 71.86 74.47 77.14 68.48 78.09 81.42 64.61	88.65 83.89 81.41 82.39 82.40 81.72 86.29 79.09 86.18 84.52 77.13 80.98 83.63 75.86	7.93 7.46 5.65 7.94 7.40 7.11 7.14 7.01 7.39 2.59 2.00 4.33 2.03 5.93	2,767 1,627 4,767 4,988 7,936 3,252 1,360 2,329 1,133 12,853 11,204 4,764 3,429 3,571 1,892
Adeje Yaiza Tías Benidorm Pájara San Bartolomé de Tirajana Arona Teguise Puerto de La Cruz Antigua Tourist site with a general de la company	7,924 5,479 2,928 73,797 4,824 19,294 7,376 3,125 20,091 2,877 140,662 356,208 31,301 110,542 8,908 38,656	103,013 42,992 31,101 92,727 83,831 105,236 56,920 24,423 24,865 22,640 2516,481 420,183 129,771 128,712 71,594 72,389	33,971 30,467 14,468 406,216 21,064 89,147 24,454 12,356 108,288 8,658 272,710 595,417 122,284 199,733 63,781 186,391	792,782 354,106 239,405 534,449 682,545 832,827 432,423 184,237 206,703 179,885 1,426,817 959,576 575,881 285,555 413,804 281,124	81.00 79.72 79.56 78.05 77.36 76.52 75.64 75.09 Per n 73.05 63.35 74.02 73.05 62.53 66.57	80.09 71.29 83.64 79.30 76.69 78.58 72.13 71.86 74.47 77.14 68.48 78.09 81.42 64.61 68.06	88.65 83.89 81.41 82.39 82.40 81.72 86.29 79.09 86.18 84.52 77.13 80.98 83.63 75.86 67.81	7.93 7.46 5.65 7.94 7.40 7.11 7.14 7.01 7.39 2.59 2.00 4.33 2.03 5.93 4.21	2,767 1,627 4,767 4,988 7,936 3,252 1,360 2,329 1,133 11,204 4,764 3,429 3,571 1,892 2,255
Adeje Yaiza Tías Benidorm Pájara San Bartolomé de Tirajana Arona Teguise Puerto de La Cruz Antigua Tourist site with a general de la company	7,924 5,479 2,928 73,797 4,824 19,294 7,376 3,125 20,091 2,877 140,662 356,208 31,301 110,542 8,908 38,656 32,901	103,013 42,992 31,101 92,727 83,831 105,236 56,920 24,423 24,865 22,640 24,423 105,236 24,423 24,865 22,640 21,640 21,640 21,640 21,641 22,711 23,711 24,712 71,594 72,389 63,782	33,971 30,467 14,468 406,216 21,064 89,147 24,454 12,356 108,288 8,658 272,710 595,417 122,284 199,733 63,781 186,391 118,166	792,782 354,106 239,405 534,449 682,545 832,827 432,423 184,237 206,703 179,885 1,426,817 959,576 575,881 285,555 413,804 281,124 303,743	81.00 79.72 79.56 78.05 77.36 76.73 76.52 75.64 75.09 73.05 63.35 74.02 73.05 62.53 66.57 74.78	80.09 71.29 83.64 79.30 76.69 78.58 72.13 71.86 74.47 **Tonth ** 77.14 68.48 78.09 81.42 64.61 68.06 77.27	88.65 83.89 81.41 82.39 82.40 81.72 86.29 79.09 86.18 84.52 77.13 80.98 83.63 75.86 67.81 79.66	7.93 7.46 5.65 7.94 7.40 7.11 7.14 7.01 7.39 2.59 2.00 4.33 2.03 5.93 4.21 4.36	2,767 1,627 4,767

^{*} Not taken into account those included in the preceding table because they are in the bigger occupancy rate tables too.

4. Guests and overnight stays by country of residence

Results by country

Countries	Number of gu	ests	Overnight stays		
	Total	%	Total	%	
TOTAL	7,675,800	100.00	23,387,155	100.00	
Residents in Spain	3,724,765	48.53	8,230,372	35.19	
Residents abroad	3,951,035	51.47	15,156,783	64.81	
Total Residents abroad	3,951,035	100.00	15,156,783	100.00	
Total Residents in E.U. (without Spain)	2,880,511	72.91	12,473,211	82.29	
- Germany	595,090	15.06	3,263,375	21.53	
- Austria	42,572	1.08	176,715	1.17	
- Belgium	99,371	2.52	461,896	3.05	
- Denmark	50,263	1.27	223,512	1.47	
- Finland	32,005	0.81	142,120	0.94	
- France	570,752	14.45	1,851,340	12.21	
- Greece	9,152	0.23	23,623	0.16	
- Ireland	60,139	1.52	252,874	1.67	
- Italy	224,702	5.69	623,501	4.11	
- Luxembourg	5,923	0.15	35,684	0.24	
- Netherlands	176,247	4.46	704,545	4.65	
- Poland	55,998	1.42	216,472	1.43	
- Portugal	94,543	2.39	215,637	1.42	
- United Kingdom	691,947	17.51	3,599,447	23.75	
- Czech Republic	11,471	0.29	42,516	0.28	
- Sweden	83,687	2.12	413,245	2.73	
- Other EU countries*	76,650	1.94	226,709	1.50	
Norway	46,452	1.18	211,278	1.39	
Russia	40,879	1.03	129,179	0.85	
Switzerland	87,576	2.22	338,546	2.23	
Rest of Europe	75,780	1.92	219,940	1.45	
Japan	49,842	1.26	87,618	0.58	
United States of America	196,528	4.97	454,667	3.00	
Rest of America	205,736	5.21	482,296	3.18	
Africa	52,137	1.32	125,694	0.83	
Other countries	315,594	7.99	634,355	4.19	

^{*}Countries included in Other EU countries: Bulgaria, Cyprus, Croatia, Slovakia, Slovenia, Esthonia, Hungary, Latvia, Lithuania, Malta and Romania

Hotel Price Index (HPI). 2008 Base April 2016

Provisional data

National General Index and breakdown by Autonomous Cities and Communities

	Index	Annual growth
		rate
TOTAL	96.8	2.9
Andalucía	94.6	1.9
Aragón	72.7	-2.1
Asturias, Principado de	84.2	-1.2
Balears, Illes	106.9	-1.1
Canarias	112.6	3.7
Cantabria	89.6	-4.2
Castilla y León	88.7	-1.9
Castilla - La Mancha	85.8	-2.1
Cataluña	97.1	6.4
Comunitat Valenciana	97.5	2.6
Extremadura	86.0	1.9
Galicia	89.6	-1.8
Madrid, Comunidad de	81.8	5.7
Murcia, Región de	78.8	0.2
Navarra, Comunidad Foral de	83.0	2.3
País Vasco	89.7	0.7
Rioja, La	87.4	0.0
Ceuta	92.5	-7.5
Melilla	98.1	1.3

National General Index and breakdown by categories

	Index	Annual growth
		rate
TOTAL	96.8	2.9
HOTELS: Gold stars		
Five	93.7	2.9
Fourth	97.0	3.9
Three	97.7	0.8
Two	92.5	2.4
One	98.3	1.0
HOSTALS: Silver stars		
Three and two	93.5	2.2
One	96.5	2.5

Indicators on the Profitability of the Hotel Sector April 2016

Provisional data

National ADR and RevPAR^(*) and breakdown by Autonomous Cities and Communities

	ADR	Annual growth	RevPar	Annual growth
	(in euros)	rate	(in euros)	rate
TOTAL	73.5	3.3	44.7	7.3
Andalucía	69.3	0.1	41.8	6.0
Aragón	49.2	-6.9	17.5	-8.4
Asturias, Principado de	50.9	-4.7	17.2	-10.2
Balears, Illes	66.5	2.4	48.3	5.5
Canarias	87.5	4.2	71.7	16.3
Cantabria	56.0	-3.1	19.8	-2.7
Castilla y León	53.0	-4.4	19.3	-14.4
Castilla - La Mancha	51.4	-9.5	16.6	-13.4
Cataluña	87.6	7.2	55.2	10.8
Comunitat Valenciana	55.2	-1.8	34.8	0.2
Extremadura	57.3	-1.5	21.5	-5.9
Galicia	49.6	-3.7	15.6	-5.4
Madrid, Comunidad de	81.6	7.0	58.0	8.7
Murcia, Región de	51.6	-0.5	29.6	7.2
Navarra, Comunidad Foral de	58.4	0.7	27.2	4.3
País Vasco	73.3	3.3	41.7	5.2
Rioja, La	61.8	1.0	28.9	-6.2
Ceuta	65.5	-3.1	38.7	10.1
Melilla	66.2	1.2	45.5	2.3

National ADR and RevPar^(*) and breakdown by categories

	ADR	Annual growth	RevPar	Annual growth
	(in euros)	rate	(in euros)	rate
TOTAL	73.5	3.3	44.7	7.3
HOTELS: Gold stars				
Five	171.4	2.2	113.5	3.6
Four	77.3	2.6	55.3	8.6
Three	55.7	1.0	35.5	4.4
Two	50.9	3.6	21.6	2.7
One	52.9	0.3	19.0	-1.3
GUESTHOUSES: Silver stars				
Three and two	45.7	2.3	15.5	1.8
One	38.5	6.0	12.3	0.4

^(*) ADR: Average Daily Rate

RevPAR: Revenue per Available Room