08 October 2019

Mercantile Companies Statistics (MC)

August 2019. Provisional data

In August, 5,366 mercantile companies were created, 8.6% less than in the same month of 2018

Región de Murcia (34.3%) registered the highest annual increases in the number of mercantile companies created

In August, 5,366 mercantile companies were created, 8.6% less than in the same month of 2018. The share capital for their constitution exceeded 260 million Euros, with an annual increase of 4.5%. The average subscribed capital (48,472 euros) increased by 14.3%.

On the other hand, 1,986 mercantile companies increased their capital in August, 9.9% less than in the same month of 2018. The capital subscribed in the increases grew 1.7% and exceeded 1,282 million euros. The average capital subscribed in these transactions (645,595 euros) increased 12.9% in annual rate.

The number of mercantile companies dissolved in August was 1,164, 14.2% less than in the same month of 2018. Of these, 78.4% did so voluntarily, 10.2% due to mergers and the remaining 11.4% for other reasons.

Mercantile companies created, increasing their capital and dissolved

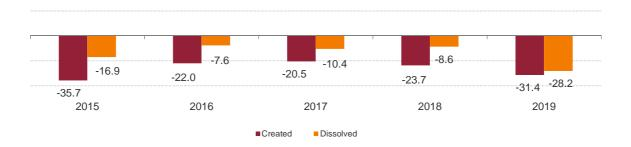
August 2019

| | Total | % Variation | | |
|---|-----------|-------------|--------|--------------------|
| | | Monthly | Annual | Annual accumulated |
| Mercantile companies created | | | | accumulated |
| Number | 5,366 | -31.4 | -8.6 | -1.6 |
| Capital subscribed (thousands of euros) | 260,103 | -67.7 | 4.5 | 10.9 |
| Average capital subscribed (euros) | 48,472 | -52.9 | 14.3 | 12.7 |
| Mercantile companies increasing their capital | | | | |
| Number | 1,986 | -21.8 | -9.9 | -3.1 |
| Capital subscribed (thousands of euros) | 1,282,151 | -30.4 | 1.7 | -7.2 |
| Average capital subscribed (euros) | 645,595 | -10.9 | 12.9 | -4.2 |
| Mercantile companies dissolved | | | | |
| Number | 1,164 | -28.2 | -14.2 | 4.1 |
| - Voluntary | 912 | -18.5 | -3.1 | 2.2 |
| - Merger | 119 | -59.2 | -54.4 | 38.3 |
| - Other | 133 | -37.0 | -14.2 | -14.0 |

Evolution of the monthly rate

In order to contribute to the analysis and interpretation of the data, the following chart shows the variation of the number of mercantile companies created and dissolved between July and August in the last five years. In 2019, the monthly variation in the number of companies created was -31.4% and in the number of companies dissolved -28.2%.

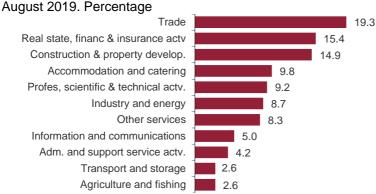
Performance of the monthly rate of mercantile companies created and dissolved August variation is compared with July of the same year. Percentage



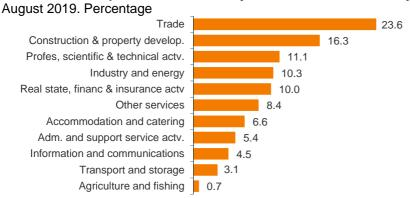
Results by main economic activity

Of the mercantile companies created in August, 19.3% corresponded to *Trade* and 15.4% to *Real estate, financial and insurance companies*. Regarding the dissolved companies, 23.6% corresponded to *Trade* and 16.3% to *Construction*.

Mercantile companies created by main economic activity

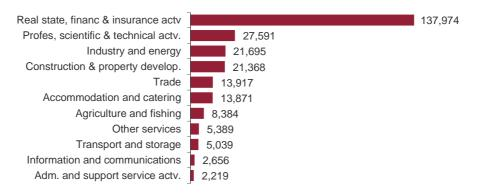


Mercantile companies dissolved by main economic activity



The economic activity with the greatest subscribed capital of mercantile companies created was *Real estate, financial and insurance activities*, with 137.97 million euros. In turn, *Administrative and support service activities* registered the lowest capital, with 2.22 million.

Capital subscribed of mercantile companies created by main economic activity July 2019. Thousands of euros



Results by Autonomous Community

The Autonomous Communities with the greatest number of mercantile companies created in August were Comunidad de Madrid (1,135), Cataluña (1,085), and Andalucía (854). In turn, those with the lowest number of mercantile companies created were La Rioja (27), Cantabria (31) and Comunidad Foral de Navarra (55).

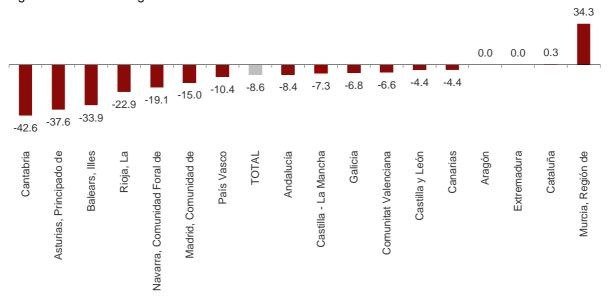
Regarding dissolved mercantile companies, the ones that registered the highest number were Comunidad de Madrid (384), Andalucía (162) and Cataluña (108). In turn, those with the lowest number of dissolutions were Comunidad Foral de Navarra (5), La Rioja (7) and Cantabria and Extremadura (both with 10).

Mercantile companies created and dissolved by Autonomous Community

| | Created | | Dissolved | |
|-----------------------------|---------|--------------------|-----------|--------------------|
| | Number | % Annual variation | Number | % Annual variation |
| TOTAL | 5,366 | -8.6 | 1,164 | -14.2 |
| Andalucía | 854 | -8.4 | 162 | -1.2 |
| Aragón | 106 | 0.0 | 57 | 58.3 |
| Asturias, Principado de | 58 | -37.6 | 18 | -5.3 |
| Balears, Illes | 146 | -33.9 | 64 | 10.3 |
| Canarias | 260 | -4.4 | 54 | 25.6 |
| Cantabria | 31 | -42.6 | 10 | -52.4 |
| Castilla y León | 151 | -4.4 | 52 | 8.3 |
| Castilla - La Mancha | 153 | -7.3 | 15 | -88.2 |
| Cataluña | 1,085 | 0.3 | 108 | -8.5 |
| Comunitat Valenciana | 656 | -6.6 | 88 | -3.3 |
| Extremadura | 73 | 0.0 | 10 | -37.5 |
| Galicia | 221 | -6.8 | 55 | -17.9 |
| Madrid, Comunidad de | 1,135 | -15.0 | 384 | -13.7 |
| Murcia, Región de | 188 | 34.3 | 16 | -42.9 |
| Navarra, Comunidad Foral de | 55 | -19.1 | 5 | -28.6 |
| País Vasco | 164 | -10.4 | 56 | 14.3 |
| Rioja, La | 27 | -22.9 | 7 | -41.7 |

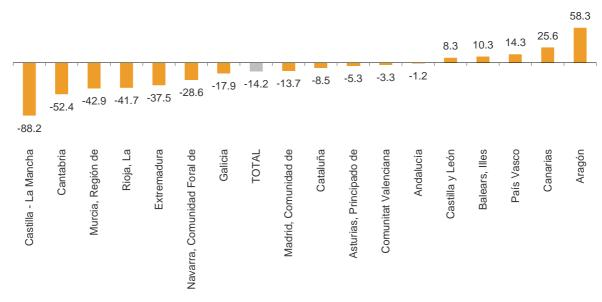
Región de Murcia (34.3%) and Cataluña (34.3%) registered the highest annual increases in the number of mercantile companies created. In turn, Cantabria (-42.6%), Principado de Asturias (-37.6%) and Illes Balears (-33.9%) presented the largest decreases.

Annual variation in mercantile companies created by Autonomous Community August 2019. Percentage



Regarding mercantile companies dissolved, the highest rates were recorded in Aragón (58.3%), Canarias (25.6%) and País Vasco (14.3%). Conversely, Castilla - La Mancha (-88.2%), Cantabria (-52.4%) and Región de Murcia (-42.9%) showed the greatest decreases.

Annual variation in mercantile companies dissolved by Autonomous Community August 2019. Percentage



Revision and updating of data

Data for 2019 are provisional and will be reviewed when the data for the same period of the next year are published. In other words, when the data for August 2020 are published, the final data for the same month of 2019 will be disseminated.

Methodological note

The Mercantile Companies Statistics (MCS) was created by Order of 30 September 1938. Its objective is to measure the demographics of companies, providing monthly information, at provincial and Autonomous Community level, on the companies created, dissolved and those in which there have been changes in capital.

The source of information is the Central Mercantile Registry, which collects all provincial information on the registration of companies and entrepreneurs, as well as mercantile acts determined by law.

Type of survey: monthly continuous survey.

Population scope: set of companies registered in the Central Mercantile Register.

Geographical scope: the entire national territory, by Autonomous Communities and provinces.

Reference period of the results: the calendar month.

Reference period of the information: the calendar month.

Collection method: administrative records.

For more information you can access the methodology at:

http://www.ine.es/en/daco/daco43/metodologia_sm_en.pdf

And the standardised methodological report at:

http://www.ine.es/dynt3/metadatos/en/RespuestaDatos.html?oe=30151

For further information see INEbase – www.ine.es/en/ Twitter: @es_ine All press releases at: www.ine.es/prensa/prensa_en.htm

Press office: Telephone numbers: (+34) 91 583 93 63 /94 08 — gprensa@ine.es Information Area: Telephone number: (+34) 91 583 91 00 – www.ine.es/infoine/?L=1

Mercantile Companies Statistics August 2019. Provisional data

MC. 1 Mercantile companies created

Capital in thousands of euros

| | General | total* | | Public limite | Public limited company | | | Private limited company | | |
|-----------------------------|---------|---------|---------|---------------|------------------------|---------|-------|-------------------------|---------|--|
| | Number | | | | Number | Capital | | | | |
| | | | | | Subscribed Disbursed | | | Subscribed Disbursed | | |
| TOTAL | 5,366 | 260,103 | 259,803 | 27 | 31,579 | 31,279 | 5,338 | 228,521 | 228,521 | |
| Andalucía | 854 | 32,599 | 32,599 | 2 | 560 | 560 | 852 | 32,039 | 32,039 | |
| Aragón | 106 | 2,046 | 2,046 | 0 | 0 | 0 | 106 | 2,046 | 2,046 | |
| Asturias, Principado de | 58 | 6,007 | 6,007 | 1 | 60 | 60 | 57 | 5,947 | 5,947 | |
| Balears, Illes | 146 | 4,702 | 4,702 | 0 | 0 | 0 | 146 | 4,702 | 4,702 | |
| Canarias | 260 | 17,362 | 17,362 | 3 | 210 | 210 | 257 | 17,152 | 17,152 | |
| Cantabria | 31 | 236 | 236 | 0 | 0 | 0 | 31 | 236 | 236 | |
| Castilla y León | 151 | 2,475 | 2,475 | 0 | 0 | 0 | 151 | 2,475 | 2,475 | |
| Castilla - La Mancha | 153 | 2,155 | 2,155 | 0 | 0 | 0 | 153 | 2,155 | 2,155 | |
| Cataluña | 1,085 | 60,075 | 60,075 | 5 | 23,619 | 23,619 | 1,079 | 36,453 | 36,453 | |
| Comunitat Valenciana | 656 | 17,872 | 17,782 | 2 | 120 | 30 | 654 | 17,752 | 17,752 | |
| Extremadura | 73 | 1,086 | 1,086 | 0 | 0 | 0 | 73 | 1,086 | 1,086 | |
| Galicia | 221 | 5,076 | 5,076 | 2 | 310 | 310 | 219 | 4,766 | 4,766 | |
| Madrid, Comunidad de | 1,135 | 71,673 | 71,463 | 11 | 6,640 | 6,430 | 1,124 | 65,033 | 65,033 | |
| Murcia, Región de | 188 | 13,696 | 13,696 | 0 | 0 | 0 | 188 | 13,696 | 13,696 | |
| Navarra, Comunidad Foral de | 55 | 11,665 | 11,665 | 0 | 0 | 0 | 55 | 11,665 | 11,665 | |
| País Vasco | 164 | 11,026 | 11,026 | 1 | 60 | 60 | 163 | 10,966 | 10,966 | |
| Rioja, La | 27 | 341 | 341 | 0 | 0 | 0 | 27 | 341 | 341 | |
| Ceuta | 2 | 6 | 6 | 0 | 0 | 0 | 2 | 6 | 6 | |
| Melilla | 1 | 3 | 3 | 0 | 0 | 0 | 1 | 3 | 3 | |

MC. 2 Mercantile companies that increase capital and are dissolved

Capital in thousands of euros

| | Increase | capital | | Dissolved | | | | | | |
|-----------------------------|----------------|-----------|---|-----------|--------|-----------|----------------|-------------|--------|--------|
| | General total* | | Public limited Private limite companies companies | | | | Volun- tary | Merg- ed | Other | |
| | Number | Capital | Number | Capital | Number | Capital | Number | Number | Number | Number |
| TOTAL | 1,986 | 1,282,151 | 98 | 190,581 | 1,888 | 1,091,570 | 1,164 | 912 | 119 | 133 |
| Andalucía | 221 | 87,867 | 7 | 1,477 | 214 | 86,390 | 162 | 135 | 13 | 14 |
| Aragón | 53 | 24,117 | 2 | 7,212 | 51 | 16,905 | 57 | 43 | 10 | 4 |
| Asturias, Principado de | 18 | 4,181 | 2 | 1,432 | 16 | 2,749 | 18 | 14 | 1 | 3 |
| Balears, Illes | 71 | 26,291 | 2 | 142 | 69 | 26,149 | 64 | 51 | 8 | 5 |
| Canarias | 54 | 14,219 | 4 | 4,888 | 50 | 9,331 | 54 | 42 | 4 | 8 |
| Cantabria | 8 | 1,672 | 0 | 0 | 8 | 1,672 | 10 | 8 | 0 | 2 |
| Castilla y León | 55 | 22,954 | 4 | 2,495 | 51 | 20,459 | 52 | 40 | 7 | 5 |
| Castilla - La Mancha | 51 | 10,912 | 1 | 159 | 50 | 10,753 | 15 | 10 | 1 | 4 |
| Cataluña | 521 | 525,987 | 29 | 43,747 | 492 | 482,240 | 108 | 64 | 15 | 29 |
| Comunitat Valenciana | 201 | 124,727 | 8 | 46,373 | 193 | 78,354 | 88 | 58 | 7 | 23 |
| Extremadura | 26 | 4,650 | 1 | 32 | 25 | 4,619 | 10 | 9 | 0 | 1 |
| Galicia | 60 | 13,972 | 1 | 190 | 59 | 13,782 | 55 | 46 | 2 | 7 |
| Madrid, Comunidad de | 480 | 345,070 | 30 | 67,966 | 450 | 277,105 | 384 | 330 | 35 | 19 |
| Murcia, Región de | 69 | 22,047 | 0 | 0 | 69 | 22,047 | 16 | 9 | 3 | 4 |
| Navarra, Comunidad Foral de | 14 | 3,384 | 1 | 368 | 13 | 3,016 | 5 | 0 | 4 | 1 |
| País Vasco | 65 | 38,051 | 4 | 12,730 | 61 | 25,321 | 56 | 44 | 8 | 4 |
| Rioja, La | 14 | 4,066 | 2 | 1,370 | 12 | 2,697 | 7 | 6 | 1 | 0 |
| Ceuta | 2 | 1,986 | 0 | 0 | 2 | 1,986 | 1 | 1 | 0 | 0 |
| Melilla | 3 | 5,995 | 0 | 0 | 3 | 5,995 | 2 | 2 | 0 | 0 |

^{*} The general total includes collective societies and partnership companies

August 2019. Provisional data

MC. 3 Mercantile companies that disburse installment payments on subscribed shares and companies that reduce capital

Capital in thousands of euros

| | Disburs. of inst | all. paym. on sub. shares | Reduce capital | | | |
|-----------------------------|------------------|---------------------------|----------------|--------------------|--|--|
| | Number | Disbursed capital | Number | Subscribed capital | | |
| TOTAL | 14 | 8,377 | 502 | 1,111,540 | | |
| Andalucía | 1 | 45 | 57 | 48,825 | | |
| Aragón | 0 | 0 | 24 | 215,788 | | |
| Asturias, Principado de | 0 | 0 | 5 | 368 | | |
| Balears, Illes | 0 | 0 | 7 | 735 | | |
| Canarias | 0 | 0 | 13 | 67,294 | | |
| Cantabria | 0 | 0 | 5 | 109 | | |
| Castilla y León | 0 | 0 | 16 | 3,421 | | |
| Castilla - La Mancha | 0 | 0 | 8 | 687 | | |
| Cataluña | 4 | 551 | 114 | 141,487 | | |
| Comunitat Valenciana | 3 | 2,495 | 44 | 138,126 | | |
| Extremadura | 0 | 0 | 6 | 1,547 | | |
| Galicia | 1 | 499 | 23 | 6,637 | | |
| Madrid, Comunidad de | 5 | 4,788 | 130 | 443,010 | | |
| Murcia, Región de | 0 | 0 | 14 | 4,586 | | |
| Navarra, Comunidad Foral de | 0 | 0 | 8 | 2,591 | | |
| País Vasco | 0 | 0 | 25 | 35,631 | | |
| Rioja, La | 0 | 0 | 2 | 51 | | |
| Ceuta | 0 | 0 | 1 | 650 | | |
| Melilla | 0 | 0 | 0 | 0 | | |

MC. 4 Mercantile companies created by type of company

Capital in thousands of euros

| | | Total | | Mercantile | companies | Public limited labour | | Special companies | | |
|------|-----------|--------|---------|------------|-----------|-----------------------|-----------|-------------------|---------|--|
| | | | | | | | companies | | gencies | |
| | | Number | Capital | Number | Capital | Number | Capital | Number | Capital | |
| 2018 | August | 5,927 | 249,140 | 5,870 | 248,904 | 0 | 0 | 57 | 236 | |
| | September | 5,913 | 523,496 | 5,886 | 523,156 | 0 | 0 | 27 | 340 | |
| | October | 7,762 | 338,695 | 7,725 | 337,237 | 0 | 0 | 37 | 1,458 | |
| | November | 8,005 | 305,709 | 7,974 | 305,645 | 0 | 0 | 31 | 64 | |
| | December | 6,841 | 440,702 | 6,811 | 440,478 | 0 | 0 | 30 | 225 | |
| 2019 | January | 9,031 | 607,791 | 8,991 | 603,662 | 0 | 0 | 40 | 4,129 | |
| | February | 9,445 | 848,214 | 9,386 | 847,728 | 0 | 0 | 59 | 487 | |
| | March | 9,541 | 437,404 | 9,439 | 437,224 | 0 | 0 | 102 | 180 | |
| | April | 8,739 | 246,915 | 8,681 | 246,763 | 0 | 0 | 58 | 152 | |
| | May | 8,717 | 501,294 | 8,583 | 500,096 | 0 | 0 | 134 | 1,198 | |
| | June | 7,484 | 287,229 | 7,433 | 286,528 | 1 | 106 | 50 | 595 | |
| | July | 7,881 | 804,997 | 7,820 | 804,393 | 1 | 5 | 60 | 599 | |
| | August | 5,439 | 260,301 | 5,366 | 260,103 | 0 | 0 | 73 | 198 | |