



26 April 2021

Business Turnover Index (BTI). Base 2015 February 2021. Provisional data

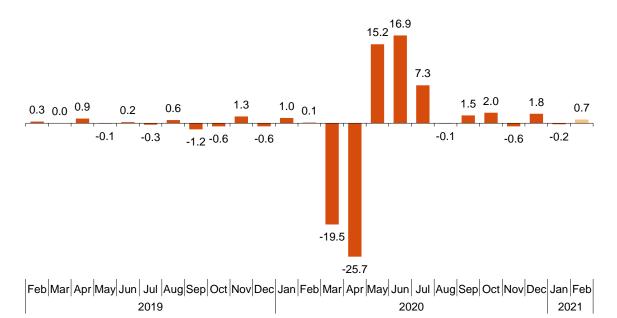
The monthly variation of the Business Turnover¹ stands at 0.7%, after seasonal and calendar adjustment

The annual rate stands at −9.0% in the seasonal and calendar adjusted series and at −9.1% in the original series

Monthly trend of Business Turnover

The monthly variation of the seasonally and calendar adjusted Business Turnover Index between the months of February and January of 2021 stood at 0.7%. This rate was almost a point higher than the previous month.

Business Turnover Index, Total. Seasonally and calendar adjusted Monthly rate. Percentage

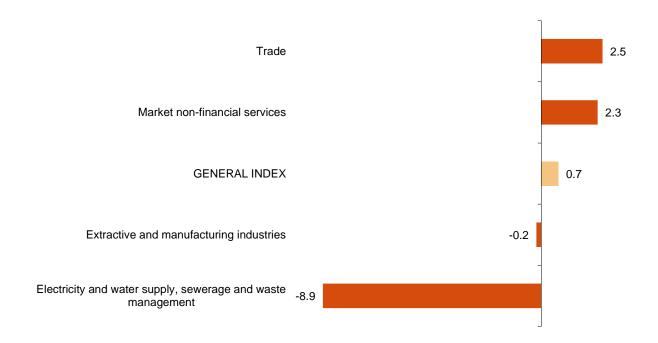


¹ As reflected in the methodology of this value index, the information is presented in current terms (nominal terms), this is, without adjusting the price variation effects.

Of the four analyzed sectors, two showed positive monthly rates and the other two negative rates.

Trade showed the highest increase (2.5%). while *Electricity and water supply, sewerage and waste management* (-8.9%) showed the highest decrease.

Business Turnover Indices, Total and by sectors. Seasonally and calendar adjusted. February 2021. Monthly rate. Percentage

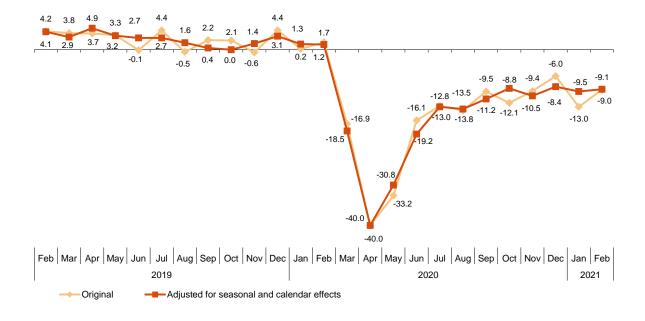


Annual trend of the Business Turnover

The Total Business Turnover Index, once adjusted for seasonal and calendar effects, showed a variation of -9.0% in February, as compared with the same month of the previous year. This rate was five tenths higher than the one registered in January.

The BTI original series registered an annual variation of -9.1%. This rate was almost four points higher than the one in January.

Business Turnover Index, Total. Seasonally and calendar adjusted. February 2021. Annual rates. Percentage



The seasonally and calendar adjusted indices showed negative annual rates in three of the four analysed sectors.

Business Turnover Index, Total and by sectors February 2021. Annual rates

	Unadjusted index	Seasonally and calendar adjusted	
	Annual rate (%)	Annual rate (%)	
TOTAL INDEX	-9.1	-9.0	
Extractive and manufacturing industries	-5.5	-4.8	
Electricity and water supply, sewerage and waste management	6.2	4.6	
Trade	-7.5	-7.0	
Market non-financial services	-20.6	-19.8	

Revisions and data update

On the press release day, INE has updated BTI data series corresponding to the last 13 months. In the case of calendar adjusted and seasonally and calendar adjusted series, according to INE standard, the series are revised since its beginning. The results are available at INEBase.

Methodological note

The Business Turnover Index (BTI) is a short-term synthesis statistical operation aiming at obtaining an indicator to measure the short-term evolution of turnover, as a whole, for non-financial economic sectors: *Extractive and manufacturing industries*, *Electrical energy and water*, *Trade* and *Non-financial services*.

Survey Type: ongoing monthly.

Base year: 2015.

Population scope: the business turnover Index provides a comprehensive and weighted measure of the business turnover for the economic sectors *Extractive and manufacturing industries*, the *Supplying of electricity and water*, *Treatment and management of waste*, *Trade* and *Non-financial market Services*.

Geographical scope: the whole country.

Results reference period: calendar month.

Information sources: it is compiled using information from three statistical operations carried out by INE: Industry turnover indices (ITI), service sector activity indicators (SSAI) and retail trade indices (RTI). In addition, existing information from administrative registers is utilized: sales declared by large companies in their VAT returns in the sector not covered by the surveys previously mentioned.

Further information is available in the methodology:

http://www.ine.es/dyngs/INEbase/en/operacion.htm?c=Estadistica_C&cid=1254736176958&menu=metodologia&idp=1254735576715

And in the standardized methodological report:

http://www.ine.es/dynt3/metadatos/en/RespuestaDatos.html?oe=30083

INE's statistics are produced according to the European Statistics Code of Practice, that underlies the politicy and strategy of the institution quality. For further information, take a look at the section Quality at INE and Code of Practice_at INE Website.

For further information see INEbase: www.ine.es/en/ Twitter: @es_ine

All press releases at: www.ine.es/en/prensa/prensa_en.htm

Press office: Telephone numbers: (+34) 91 583 93 63 /94 08 – gprensa@ine.es
Information Area: Telephone number: (+34) 91 583 91 00 – www.ine.es/infoine/?L=1

Business Turnover Indices. Base 2015 February 2021

Provisional data

1. Business Turnover Indices, Total and by sectors Seasonally and calendar adjusted

	Index	Rate (%)		
		Monthly	Annual	Year-to-date
				average
TOTAL INDEX	108.6	0.7	-9.0	-9.3
Extractive and manufacturing industries	110.2	-0.2	-4.8	-4.4
Electricity and water supply, sewerage and waste management	96.2	-8.9	4.6	10.4
Trade	114.6	2.5	-7.0	-8.6
Market non-financial services	100.0	2.3	-19.8	-20.7

2. Business Turnover Indices, Total and by sectors Calendar adjusted

	Index	Rate (%)		
		Annual	Year-to-date	
			average	
TOTAL INDEX	101.1	-8.9	-9.2	
Extractive and manufacturing industries	105.9	-5.0	-4.7	
Electricity and water supply, sewerage and waste management	81.6	-3.6	-6.7	
Trade	105.0	-6.8	-8.7	
Market non-financial services	89.5	-19.6	-20.5	

3. Business Turnover Indices, Total and by sectors Unadjusted

	Index	Rate (%)		Effect	
		Annual	Year-to-date	Annual	
			average		
TOTAL INDEX	100.7	-9.1	-11.1		
Extractive and manufacturing industries	105.2	-5.5	-7.7	-1.614	
Electricity and water supply, sewerage and waste management	96.7	6.2	9.2	0.347	
Trade	104.5	-7.5	-10.5	-3.208	
Market non-financial services	89.1	-20.6	-21.6	-4.687	