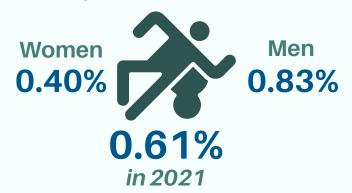



## VICTIMS of intentional HOMICIDE or committed MURDER

per 100,000 inhabitants



# VICTIMS of HUMAN TRAFFICKING

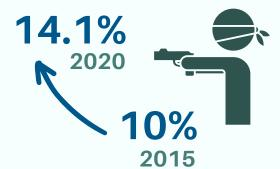
per 100,000 inhabitants



#### **POPULATION SATISFIED** with PUBLIC SERVICES



## POPULATION reporting CRIME, VIOLENCE or VANDALISM in their area



## POPULATION that HAS SUFFERED PSYCHOLOGICAL or SEXUAL VIOLENCE

0.48% en 2021

Women 0.5820%

in the last 12 months



Men 0.3746%

(aged 1-17 years)

who have experienced PHYSICAL PUNISHMENT or PSYCHOLOGICAL AGGRESSION by CAREGIVERS

